2023 Interim Monitoring Report December 2023

Background

In between actuarial valuations, the Trustee monitors the financial position of the Scheme. This document provides details of the monitoring for the quarter ending 31 December 2023 based on the 2023 valuation.

Following the completion of the 2023 valuation in December 2023, the Trustee is in the process of establishing an updated Financial Management Plan and monitoring framework for the Scheme. The new monitoring framework is expected to be launched with an effective date of 31 March 2024.

The purpose of the interim monitoring is to indicate whether or not the Scheme's financial position is progressing as expected. It does not lead to any direct action from the Trustee other than potentially commissioning further analysis and advice.

Further, it should be noted that monitoring is not intended to answer the question: what are the contribution requirements if a valuation was undertaken at the monitoring date?

In the main body of the report, future service contribution requirements are calculated on two approaches; firstly on the current benefit structure following the changes which came into effect from 1 April 2022 and secondly on the structure that was in place prior to April 2022 and will be in place again from 1 April 2024.

The interim monitoring does not allow for the expected increase in liabilities resulting from the benefit changes and uplift to accrued pensions that will be implemented in April 2024.

As indicated above new monitoring arrangements are expected to be introduced from 31 March 2024 as such this is expected to be the last report under this interim monitoring approach.

This document is published by the Trustee for information only and is not intended to be used as the basis for any decisions.

This document is issued by Universities Superannuation Scheme. The Trustee is making this document available for information purposes only and on a non-reliance basis. Nothing in this document constitutes advice. It is important that any person accessing this document takes their own professional advice on its contents. While the information in this document — including any assumptions and parameters upon which it is based - has been prepared in good faith, no representation, warranty, assurance or undertaking (express or implied) is or will be made by the Trustee in relation to the adequacy, accuracy, completeness or reasonableness of that information. Neither the Trustee nor its third-party advisors accept any liability to third parties in relation to the information in this document.

2023 Interim Monitoring Report December 2023

Differences between monitoring and actuarial valuation

The monitoring approach is not as thorough as that adopted at an actuarial valuation and hence does not give the same outcome as would be given by an actuarial valuation at the effective date. This is for a number of reasons, including:

- While monitoring updates the main financial assumptions, these and other assumptions do not go through the same level of assessment as would be the case for an actuarial valuation. For example, when setting the mortality assumption at a valuation we would undertake a full review of the Scheme's experience, as well as considering other relevant evidence. Further, the assumptions used for monitoring do not necessarily reflect the risk capacity and appetite of employers at that date. A valuation also involves a full review of the covenant provided by the employers whilst our monitoring seeks only to capture any change in the covenant that requires further investigation. In practice for an actuarial valuation the Trustee's Integrated Risk Management Framework would also potentially influence the choice of assumptions.
- An actuarial valuation would require consultation with UUK in relation to the assumptions used and the contributions payable; it is not possible to pre-judge the outcome of any such process.
- Any deficit recovery contributions needed would be based on additional factors, including the views of the Pensions Regulator.
- The calculations do not allow for new membership data, and contain some approximations relative to an actuarial valuation.

The monitoring position is relatively volatile from quarter to quarter, and in light of this the Trustee considers the overall history and trends since the valuation date rather than just the position at the monitoring date.

- Overall market conditions at the end of December 2023 are more favourable than those on the March 2023 valuation date, but less favourable than those at the end of September.
- The interim monitoring of the Scheme shows a higher TP surplus and slightly lower future service contribution requirement when compared to the valuation date.

 The self-sufficiency deficit has also reduced since the valuation date.

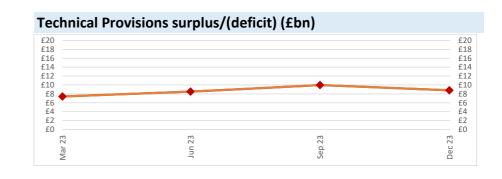
2023 INTERIM MONITORING REPORT - END DECEMBER 2023

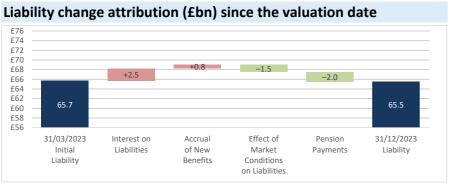
Technical Provisions			Self-S	ufficiency		Assets			
£8.8bn Surplus				£1.4bn Deficit		£74.3bn			
Valuation date (31/03/202	3) £7	.4bn Surplus	Valuation o	late	£	5.1bn Deficit	Valuation date	f	E73.1bn
Liability		£65.5bn	Liability			£75.7bn	'Breakeven' discount rate		+ 0.56% + 1.57%
Pre-retirement discount ra Post-retirement discount r.		Gilts + 2.26% Gilts + 0.86%	Discount ra	ite		Gilts + 0.41%			
Post-retirement discount i	ate	GIILS + 0.80%	Self-sufficie	ency VaR		£16.7bn			
Future Service Contribu Pre-22 Benefit		-			tribution Re nefit Structu		Affordable Ri	isk Capacity	
20.19	6			16	5.0%		£27 - £	30bn	
Valuation date		20.6%	Valuation o	late		16.2%	Valuation date	£27 -	- £30bn
IRMF - Actual	Relianc	e		IRMF - Ta	rget Relianc	e	Cover	nant	
31-	Mar-23	31-Dec-23			31-Mar-23	31-Dec-23	Uncha	nged	
` ,	13.1	9.4	Target Reli	, ,	20.5	18.2	Valuation date		Strong
% of AffRC	47%	33%		% of AffRC	73%	63%		_	
RAG G	reen	Green		RAG	Green	Green		Covenant:	Green

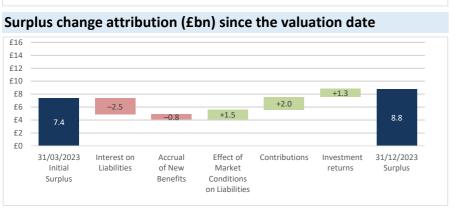
Note: Affordable Risk Capacity is determined as the present value of 10% of eligible sector salaries over 30 years. The 'Breakeven' discount rate is that at which the liability value equals the asset value.

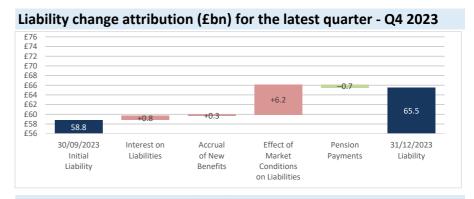
2023 INTERIM MONITORING REPORT - END DECEMBER 2023

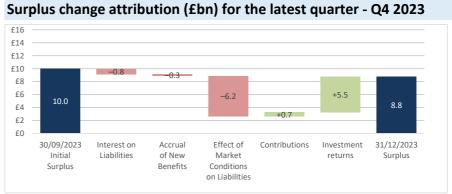
Technical Provisions 31-Mar-23 31-Dec-23 Change Assets £bn 73.1 74.3 +1.2 Liabilities £bn 65.7 65.5 -0.2 Surplus/(deficit) £bn 8.8 7.4 +1.4 Funded Status % 111% 113% +2%











2023 INTERIM MONITORING REPORT - END DECEMBER 2023

Technical Provisions - Assumptions		
	31-Mar-23	31-Dec-23
CME Pre ret expected rtn vs Index-linked gilts *	ILG + 3.91%	ILG + 3.48%
CME Post ret expected rtn vs Index-linked gilts *	ILG + 1.15%	ILG + 0.92%
Pre-retirement discount rate	Gilts + 2.5%	Gilts + 2.26%
Post-retirement discount rate	Gilts + 0.9%	Gilts + 0.86%
Gilts (single equivalent) nominal	3.7%	4.0%
Assumed future CPI (single equivalent) **	3.0%	3.0%
Single equivalent discount rate (TP)	Gilts + 1.4%	Gilts + 1.3%
	CPI + 2.2%	CPI + 2.3%
Single equivalent discount rate (future service)	Gilts + 1.8%	Gilts + 1.7%
	CPI + 2.5%	CPI + 2.6%

^{* 30} yr expected return VIS portfolio. Calculated on a deterministic basis allowing for an estimated rebalancing premium for monitoring purposes.

Self-sufficiency - Assumptions

	31-Mar-23	31-Dec-23
Discount rate	Gilts + 0.5%	Gilts + 0.41%
Gilts (single equivalent) nominal	3.7%	4.0%
Market CPI (single equivalent) **	3.1%	2.9%
Single equivalent discount rate	CPI + 1.2%	CPI + 1.5%

^{**} Forward view of expected inflation. We have allowed for known inflation and its effect on the Scheme's liabilities in the cashflows valued.

Affordable Risk Capacity

	31-Mar-23	31-Dec-23
Discount rate used to calculate the AffRC	Gilts + 0.70%	Gilts + 0.29%



^{**} The inflation assumption is our forward view of expected inflation. We have allowed for known inflation and its effect on the Scheme's liabilities in the cashflows valued.

2023 INTERIM MONITORING REPORT - END DECEMBER 2023

Future service contributions required

	Pre-22 benefits		Post-22	benefits
	31-Mar-23 31-Dec-23		31-Mar-23	31-Dec-23
DB Future Service Cost	18.3%	17.8%	10.0%	9.8%
Expenses	0.5%	0.5%	0.5%	0.5%
Expected DC contributions ¹	1.8%	1.8%	5.7%	5.7%
Total	20.6%	20.1%	16.2%	16.0%

Note

1. Includes 0.1% subsidy.

Future service contributions required (including DC)



Sensitivity and Duration

	31-Mar-23	31-Dec-23
TP Sensitivity (£bn) ¹	-1.0	-1.0
TP Duration of scheme (years)	17.2	16.8

Note

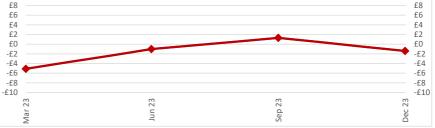
1. Sensitivity is the impact of a +0.1% change in the discount rates on the TP basis

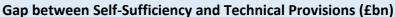
Self-Sufficiency

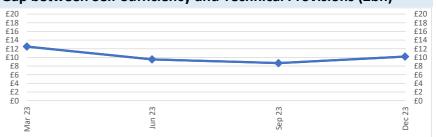
	31-Mar-23	31-Dec-23	Change
Assets £bn	73.1	74.3	+1.2
Liabilities £bn	78.2	75.7	-2.5
Surplus/(deficit) £bn	-5.1	-1.4	+3.7
Funded Status %	93%	98%	+5%

	31-Mar-23	31-Dec-23	Change
10% of pay for 30yrs £bn	28.1	28.7	+0.6









£10

2023 INTERIM MONITORING REPORT - END DECEMBER 2023

Quarterly covenant monitoring update

SUMMARY: The covenant remains Strong

HIGHLIGHTS/LOWLIGHTS

- Unipol/HEPI report finds accommodation costs swallow >99% of average student maintenance funding, raising questions over affordability of UK HE (Oct-23)
- Welsh and Scottish governments announce modest nominal terms cuts to respective HE budgets (Oct-23, Nov-23)
- USS confirms reduced contribution rates from Jan-24 (Dec-23) but TPS announces 5% increase in contribution rates to 28.68% of salary (Nov-23)
- ONS publishes data showing net immigration to UK up 65k to 672k in year to Jun-23, with students 65% of the total. However, data shows sharp fall in student visa issuance in latest quarter, suggesting potential issues for FY24 (Nov-23)
- Enroly international student recruitment platform reports 71% fall y/y in UK visa issuance for January intake (as of Nov-23), driven by India and Nigeria (Dec-23)
- Home Secretary announces Migration Advisory Committee review of UK Graduate visa route in aftermath of higher-than-expected net migration data (Dec-23)
- UCAS Sept-23 end-of-cycle data shows 2% y/y fall in international and domestic undergraduate acceptances to UK universities (Dec-23)

ACTIVITY LOG (Number of cases)		
	QTD	YTD
 Non-survey DM notifications 	4	16
Of which:		
 intention to secure debt 	0	1
 Quasi-security planned 	0	2
Open engagement cases	1	1
Requests for clarification	0	22
Complaints received	0	0
Other feedback	4	13
Debt monitoring survey:	2023	2022
 Completed DM survey responses 	246	283
 # in-scope HEIs exceeding thresholds 	9	7
In-scope cases requiring further measures	0	0

OPEN CASES	Issue raised	DATE FIRST REPORTED	CURRENT STATUS	PLANNED NEXT STEPS
Pre-92 HEI	Potential sale and lease-back transaction	Aug-23	Discussions ongoing as at end Dec-23	Agreement reached Jan-24

2023 INTERIM MONITORING REPORT - END DECEMBER 2023

APPENDIX - IRMF RAG rating definitions

Actual Reliance

Self-sufficiency liabilities + Transition Risk - Assets

Green Actual Reliance < = Target Reliance Amber Actual Reliance > Target Reliance

but < Limit of Reliance

Red Actual Reliance > = Limit of Reliance

Target Reliance

Self-sufficiency liabilities + Transition Risk - Technical Provisions

Green Target Reliance < or = 95% of Affordable Risk Capacity

Amber Target Reliance > 95% of Affordable Risk Capacity

but < 105% of Affordable Risk Capacity

Red Target Reliance > or = 105% of Affordable Risk Capacity

